JX 2-215 F20 NT20 (Ex





Electric - Qmax 46 m³/h - 767 l/min (202 USgpm) - Hmax 60 m (197 ft) Code not yet assigned



Indicative picture of the product

Product Data

Suction port

Threaded - 2" ISO 228 (BSP)

Delivery port

Threaded - 2" ISO 228 (BSP)

46 m³/h - 767 l/min (202 USgpm)

60 m (197 ft)

Solids handling

14 mm (0.55")

Motor power

11 kW - 15 HP

Motor type

IEC standard

Cast iron frame

Motor brand

CEMP

Weight

Benefits

4) Wear plate

impeller

front to the impeller

5) Easy maintenance

1) Rapid self-priming

3) Semi-open impeller

2) High resistance

279 kg (615 lb)

Close-coupled self-priming centrifugal pump with electric motor

Characteristics

The J series self-priming centrifugal pumps are used in applications where a rapid priming capacity is required from demanding suction heights combined with the ability to transfer and manage polluted fluids, dirty and abrasives with suspended large diameter solids. The system is based on an inspectable pump casing which also acts as a water tank allowing a first quick priming without auxiliary systems, simplifying management of the system and reducing the time for maintenance. Within the physically permitted suction height limits, J pumps are a more comfortable and reliable solution than submersible pumps and vertical submersed impeller pumps. JX pumps include a thermocouple for back-sealing quench fluid temperature measurement. The pumping units in accordance with Directive 2014/34 / EU, have the following identification marking:





(€ (Ex) II 2/2 G Ex IIB T5...T3 Gb X

Applications

Industry:

clean, dirty, sandy, muddy, neutral, alkaline, acidic liquids; low viscous petroleum products, solvents even if dirty; milk of lime, caustic soda; washing, cooling, recirculation, smoke scrubbing.

Treatment:

pumping polluted corrosive wastewater containing sand, mud or solids in suspension; dosing neutralizing liquids; pumping out settled sludge.

loading and unloading; bilge pumping; washing, firefighting, stripping, sanitary duty and circulation.

Agriculture:

Without foot valve up to a height of 7.5 m (24.5 ft)

To abrasive liquids which are turbid and sandy

Easily replaceable stainless steel wear plate,

Removable front cover for direct access to the

High thickness casting impact resistant

surface irrigation; liquid manure oxygenation; transfer and spraying liquid manure or fertilizers; distribution of liquid animal feed; transfer of wine must; washing.

Varisco S.r.I. has certified its Quality, Environment and Safety Management System in accordance with the requirements of the international standard ISO 9001-14001-45001, recognized by the Lloyd Register.

JX 2-215 F20 NT20 (Ex





PERFORMANCE CURVES

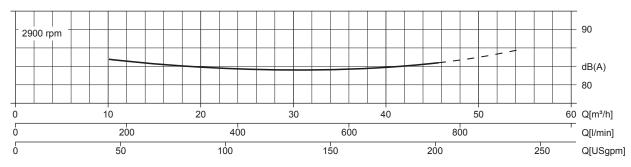
Test according to UNI EN ISO 9906 standard - level 2B Test liquid: clean water, density 1.000 kg/m³ Spherical solids handling: D.14 mm (0.55")

Priming time (2,900 rpm): 26s from 1,5 m (5 ft)

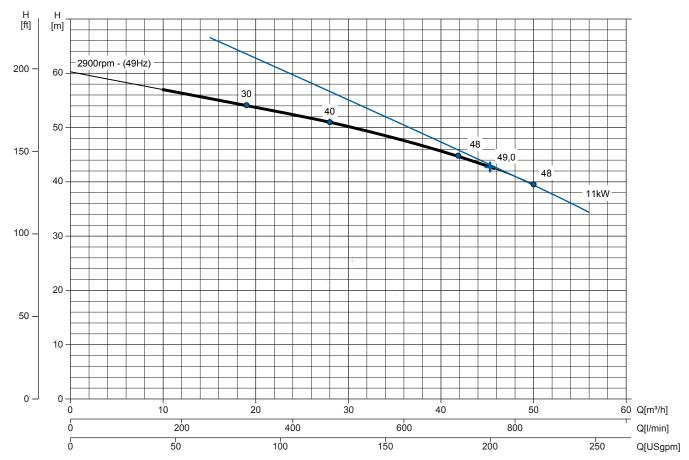
Installed power: 11 kW - 15 HP (2900 rpm)

Noise Curve

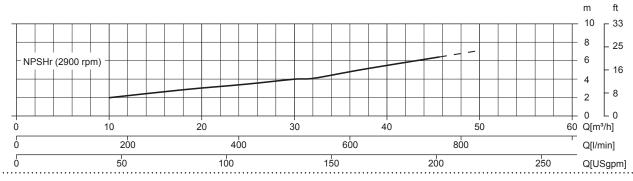
dB(A)=max noise level at 1 m



Multiple Speed Curve



NPSHr Curve



JX 2-215 F20 NT20 🖎



TECHNICAL DATA

_		
0	 122	-
~	 ш	

•			
Pump model	J2-215		
Qmax [2,900 rpm]	46 m³/h - 767 l/min (202 USgpm)		
Hmax [2,900 rpm]	60 m (197 ft)		
Suction port	Threaded - 2" ISO 228 (BSP)		
Delivery port	Threaded - 2" ISO 228 (BSP)		
Impeller type	Semi-open, 4 vanes		
Solids handling	14 mm (0.55")		
Casing	ghisa EN 1563 EN-GJS-500		
Impeller	ASTM A351 CF3M stainless steel		
Wear plate	ASTM A351 CF3M stainless steel		
Non-return valve	Check-valve, PTFE		
Shaft	SAF 2205 stainless steel		
Mechanical seal	Silicon carbide / Silicon carbide		
Elastomers	PTFE		
Lubrification	Liquid		
Thermocouple	"J" type - Temperature range from 0° up to 300°C		
Oiler	Glass - Capacity 140 cc		

Motor

Mains supply (Three-phase)	380 VD/660 VY ± 5%	400 VD/690 VY ± 5%	415 VD/720 VY ± 5%
Frequency (Nominal speed)	50 Hz ± 2% / 2,900 rpm		
Absorbed current	20,86 A (D)	19,94 A (D)	19,23 A (D)
Starting Current Is/In	7.2	7.9	8.5
Efficiency (100%)	91,2% (IE3)	91,2% (IE3)	91,3% (IE3)
Model CEMP			
Standards IEC 60034-1			
Construction	Cast iron, TEFC		
Mounting arrangement	IM 2001 B35		
No. poles		2	
Rated power		11 kW - 15 HP	
Degree of protection		Ex-db IIB T4 Gb / IP55	
Markings	ngs CE		
Insulation class/Temperature	F/80°K		
Duty type	Continuous - S1		
Temperature sensors	PTC, available as option		

Arrangement

Model	Close-coupled N	
Dimensions	420 x 1024 x 555 mm (16 x 40 x 22")	
Coating	Polyurethane enamel, average thickness of 100 μm	
Color	RAL 5010 blue (standard)	
Features	Close-coupled with rigid coupling "N"	
Height connection	0,3 m (12")	

Optionals

Flanged ports DN50 PN16 EN1092-1 Type B	cod. 10042790
Flanged ports 2" ANSI B16.1 Class 125 R.F.	cod. 10042826

Weight

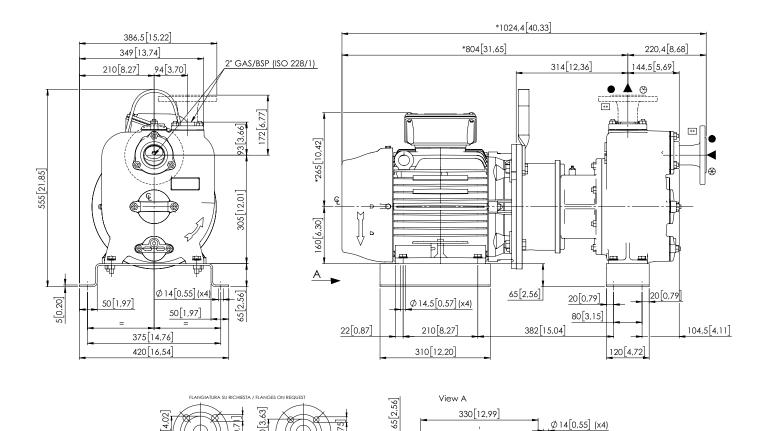
Net weight	279 kg (615 lb)

JX 2-215 F20 NT20 **Ex**



DIMENSIONS

mm [in]



PACKAGING DIMENSIONS

Dimensions

JX 2-215 F20 NT20 (L x W x H mm) Gross weight (pump + packing) 720 x 270 x 480 + BOX 291 kg (641 lb) Kg

375[14,76]

400 [15,75]

40[1,57]

